

How to reduce payment friction and sell online



Presented by Rich Gannon Montana SBDC Business Advisor Great Falls Development Authority











Agenda

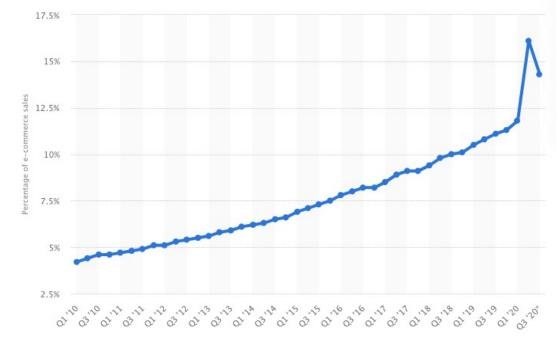
- Review of some ecommerce platforms
- Anatomy of a good ecommerce site
- Ways to increase your conversion rate
- One man's epic quest to buy a light bulb online
- No website? No problem





Why bother with Ecommerce?

- » Year-over-year growth nearly tripled in 2020.
- » Every year ecommerce is becoming a large part of all retail sales.







A quick question

- » 1. Do you currently have a website?
- » 2. What platform do you use?





Review of website platforms





- These platforms are for ecomm websites
- Costs start appx. \$350 annually
- Slightly steeper learning curve
- Great for larger stores highly scalable





Review of website platforms







- Woo Commerce Plugin if you have an existing WordPress site
- Plugin is free but requires hosting
- \$150-\$300 annual hosting





Review of website platforms





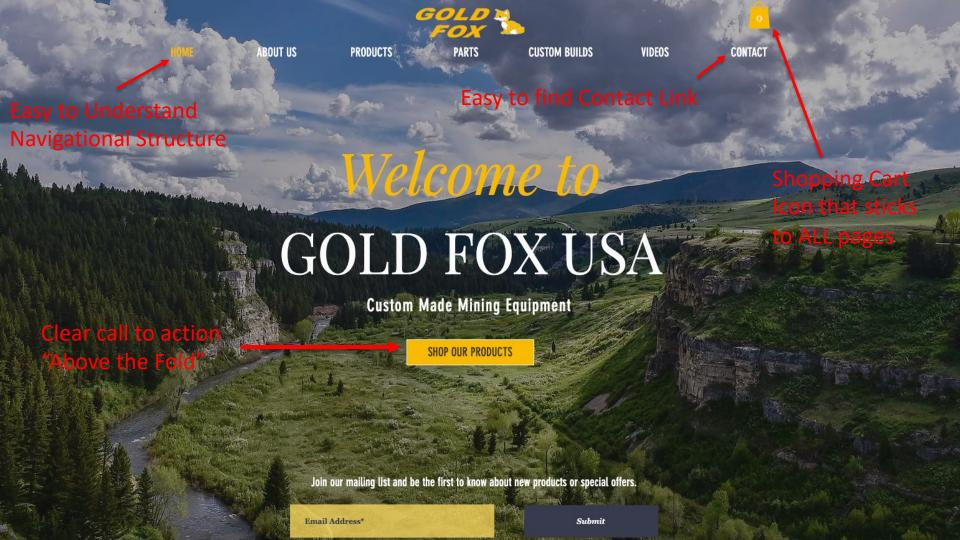




Lots of DIY Website Programs Out There

- Competitive costs most platforms charge around \$300 annually for ecomm hosting.
- Easier to setup and maintain
- Less technical ability than WordPress, Shopify or Big Commerce



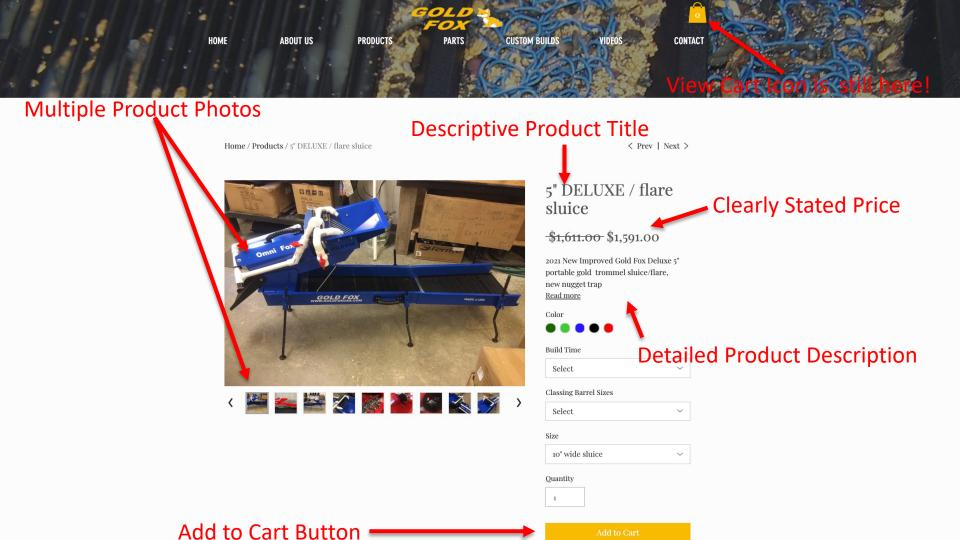




Anatomy of a good home page

- Clear call to action button above the fold
- Easy to understand navigational structure
 - No more than 3 clicks between any two pages of the website!
- Easy to find contact info
- Shopping cart that sticks to all pages







Anatomy of a product page

- Quality product images
- Descriptive product title, "Shoes" vs. "Men's Nike Trail Runners"
- Easy to find, clearly stated price
- Detailed product description influenced by product price and type
- Add to Cart or Buy Now button





Conversion Rate

The formula

CR=(sales/total site visitors)x100%

- Conversions don't necessarily mean sales
- Use Google Analytics to get visitor stats https://analytics.google.com/
- Ex. In June a website has makes 23 sales from 540 site visitors. The conversion rate for this site is 4.20%
- Conversion rates vary by industry, averages are 1.5%-3%
- You should know and monitor your conversion rate "if you can't measure it, you can't improve it"





Optimize Page Speed

- Decrease page speed load times
- Aim for 3 second load time...faster is better.
- Walmart.com found that for every 1 second improvement in load times conversions increased by 2%
- Test your site load times at, <u>https://developers.google.com/speed/pagespeed/insights</u> or https://tools.pingdom.com/





Create an Abandoned cart email automation

- Most Ecomm platforms have this function. Use it!
- Offer a discount to make the sale.
- Average cart abandonment rate is 74%*
- Almost half of all cart recovery emails are opened *
- Over 1/3 of clicked cart recovery emails convert to a sale*

source; https://www.elasticpath.com/blog/cart-abandonment-stats-infographic





Add Live Chat

- Most Ecomm platforms have this function. Use it!
- Growing number of consumers prefer this method for contacting companies.
- Chatters tend to spend 60% more per purchase.*
- If a visitor engages with a live chat agent, they're
 2.8 times more likely to end up purchasing a product. *



^{*}source; https://www.campaignmonitor.com/resources/knowledge-base/how-much-does-live-chat-increase-conversions



Conduct A/B Testing

- Change one element on a home page or product page and measure difference in conversion rates.
- For example, move the "Shop Now" button higher up on the page.
- Use Google Optimize to create and monitor results www.optimize.google.com





Consider Free Shipping

- Create thresholds to get free shipping, ex. "free shipping on orders over \$50" to increase your average transaction amount
- Important to understand your over all shipping costs and product margins
- Consider LTV of customers



Selecting

(Guide)



Light Bulb Replacement

But how do I order this?

Range hood light bulbs will burn out over time. Below are replacement instructions for the types of bulbs used in vent-A-Hood® range hoods.

Safety is important when is comes to replacing a light bulb of a range hood. The first thing to remember is turn off power and allow lights to cool before proceeding.

LED Bulbs (Magic Lung Models)

Replace the bulb with a genuine factory replacement part (Vent-A-Hood® part number P1350).

- 1. Use caution when pulling down on the old bulb to prevent the springs from snapping back against your hand. See Fig. 1 and Fig. 2.
- 2. Once the bulb is hanging beneath the light panel (Fig. 3), simply disconnect the old bulb from the harness via the quick connect adapter.
- Remove and discard the wire and plug section from the harness on the new bulb. Connect the new bulb to the hood wiring harness via the quick connect adapter.
- 4. While securing the slack in the wires, feed the wires into the light panel and insert the new bulb into the panel opening. You will need to press the springs on the bulb far enough backward to be able to fit them into the light panel. Use caution when inserting the new bulb to prevent the springs from snapping back against your hand or the light casing.



Fig. 1

5. Turn the power on at the service disconnecting means on the service panel and test all blower and light functions to ensure they are operating properly.



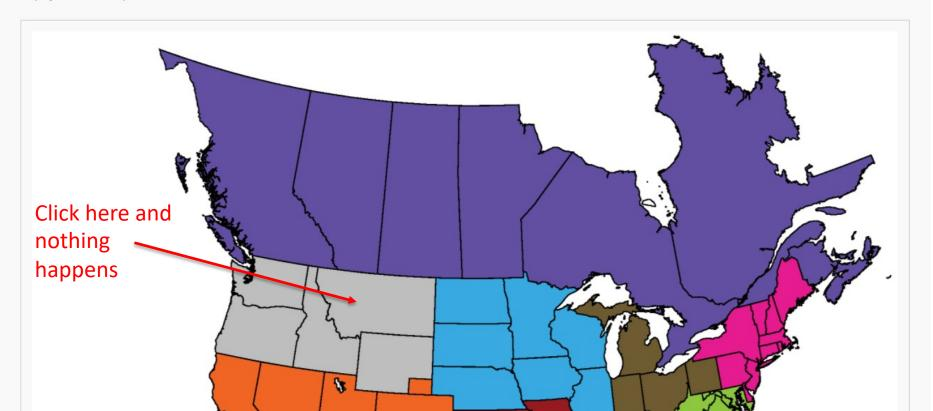


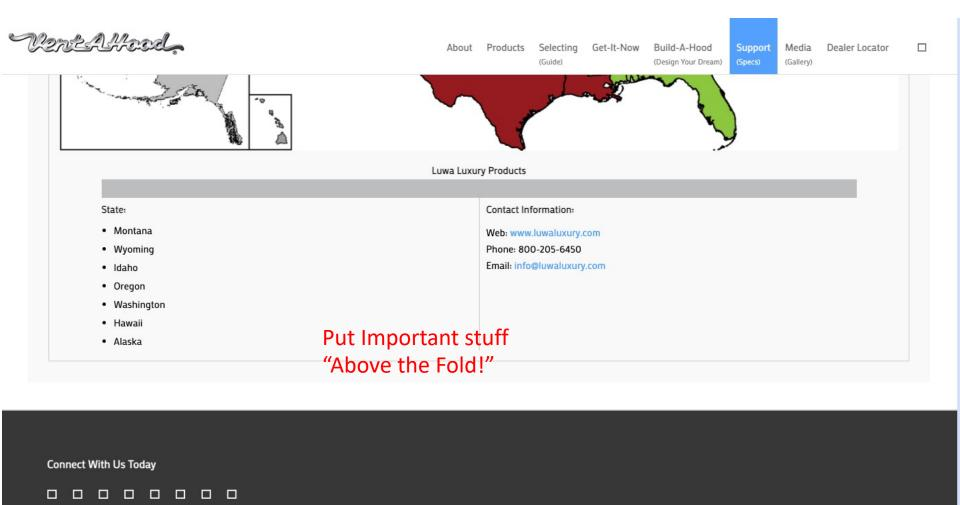


Fig. 3

Vent-A-Hood® Parts & Service

If you need parts or service please contact the Distributor for your state/province below. Click on your area to find the Distributor that covers your region (Distributor information will display below the map).







SHOP OUTDOOR

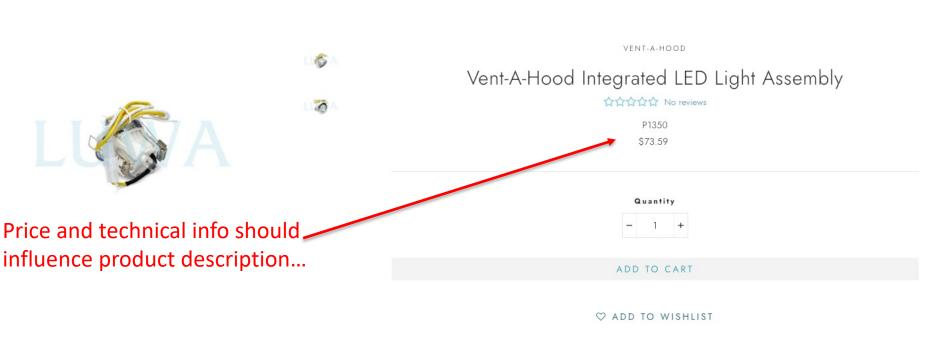
SHOP INDOOR

SHOP PARTS

REPAIR | INSTALLATION



.ive a Life of Luxury Explore our luxury indoor and outdoor kitchen products, schedule a service call or visit our luxury showroom.



Contact link or chat would be helpful!











P1124 GUIO Quarter Turn Halogen Light Socket

P1124 QUARTER TURN GU10 HALOGEN BULB SOCKETS

This vent a hood halogen light socket is compatible with newer hoods made after 2010 that feature the GU10 quarter turn two prong halogen bulbs. The manufacturer had two designs for this socket and this is the replacement piece is compatible with both models.

\$9.45



P1350 Replacement LED bulb

The LED bulb was first introduced in 2013 and this part is proprietary to their product. This part is available through authorized vent a hood resellers only. No generic version exists

\$54.91

ADD TO CART



ADD TO CART

Appliance Support Authorized Dealer Genuine Vent A Hood Parts

Motors & Wheels Bulb Components Blower Housings Switches Tools - Damper - Misc

Transitions - Wall Louvers - Roof Caps Video Instruction Contact Return Policy Manual's

How to replace your Vent A Hood blower motors and blower Wheels



Where is my cart?

Contact Form & Locations

First Name*		
Last Name*		
Email*		
Phone Number*		
What products are you inte	erested in?*	
	Submit	

Warehouse Logistics Service

info@luwaluxury.com

206.574.0770

18 - 42nd St. NW

Auburn, WA 98001

Monday - Friday 8:00 am - 4:30 pm

Studio • Events • Space

studio@luwaluxury.com 206.574.0770

13500 Bel-Red Road Suite 1A

Bellevue, WA 98005

By Appointment Only



So...Did I buy a light bulb online?









But I don't have an online store!

Other Ways to decrease payment friction

- Email customers invoices that they can pay online.
 - PayPal, Square, Wave, Quickbooks etc.
- Accept SMS Text payments
 - Venmo
- Increase cashflow, decrease your A/R time
- Enable mobile payments at your POS Apple Pay, Google Pay.

